SunWise Elite CI Core Bundle

Guarantee Type Class C 75/75 CAD



FUND OVERVIEW

The Fund invests in the CI Select Canadian Equity Fund, CI Canadian Bond Fund and CI Select Global Equity Fund. The underlying funds are combined to hold about 70% in shares and 30% in bonds.

FUND DETAILS

CAD Total net assets (\$CAD) As at 2024-07-30	\$24.4 million
NAVPS As at 2024-08-28	\$21.0440
MER (%) As at 2023-12-31	3.08
Management fee (%)	2.00
Asset class	Canadian Balanced
Currency	CAD
Minimum investment	\$500 initial/\$50 additional

Risk rating¹

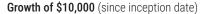
Low	Low to moderate	Moderate	Moderate to high	High
-----	-----------------	----------	------------------	------

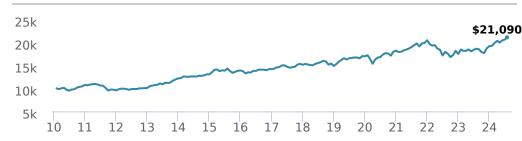
FUND CODES

Class C	ISC 7524P
75/75	ISC 7524
	DSC 7574P
	DSC 7574
Class A	ISC 7724P
100/100	ISC 7724
	DSC 7774P
	DSC 7774
Class B	ISC 7624P
75/100	ISC 7624
	DSC 7674P
	DSC 7674

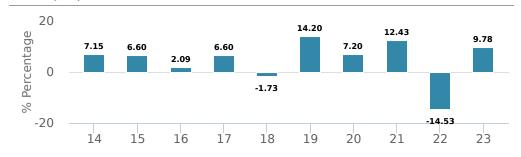
PERFORMANCE²

As at 2024-07-31





Calendar year performance



Average annual compound returns

YTD	1 Mo	3 Мо	6 Mo	1 Y	3 Y	5 Y	10 Y	Inception*
9.86%	2.31%	5.61%	9.60%	13.24%	2.84%	4.90%	5.33%	5.26%

^{*}Since inception date

MANAGEMENT TEAM



Multi-Asset Management

CI GAM | Multi-Asset Management, led by portfolio manager Alfred Lam, oversees Cl's managed solutions. The team's philosophy is centred on delivering predictable outcomes for investors by utilizing a full set of asset classes while adding value and managing risk through multiple factors. CI GAM | Multi Asset Management is a division of CI Global Asset Management, a subsidiary of CI Financial Corp.



Multi Manager

SunWise Elite CI Core Bundle

Guarantee Type Class C 75/75 CAD



Asset allocation	(%)	Sector allocation Fixed Income		(%)	Geographic allocation	(%)
US Equity	31.96			.01	Canada	51.81
Canadian Equity	22.20	Financial Services		ancial Services 16.74 United States		34.20
Canadian Government Bonds	15.49	Technology	13	.75	United Kingdom	3.60
International Equity	13.54	Other 1			Other	3.20
Canadian Corporate Bonds	10.82	Energy	6.58 Japan		Japan	2.31
Cash and Equivalents	3.47	Healthcare	5	.54	France	1.53
Foreign Corporate Bonds	0.78	Consumer Services	5	.15	Germany	1.18
Canadian Bonds - Other	0.76	Real Estate	4	.34	Cayman Islands	0.85
Income Trust Units	0.69	Consumer Goods	4	.05	Switzerland	0.73
Other	0.29	Basic Materials	3	.85	Italy	0.59
TOP HOLDINGS			Sector			(%)
CI Select Canadian Equity Fund Class I			Mutual Fund			35.40%
2. CI Select Global Equity Fund Class I			Mutual Fund			34.41%
3. CI Canadian Bond Fund Class I			Fixed Income			29.67%

Over 35,000 financial advisors have chosen CI Global Asset Management as a partner. We believe that Canadians have the best opportunity for investments success by using the services of a professional financial advisor. Learn more at ci.com.

- The risk level of a fund has been determined in accordance with a standardized risk classification methodology in National Instrument 81-102, that is based on the fund's historical volatility as measured by the 10-year standard deviation of the fund's returns. Where a fund has offered securities to the public for less than 10 years, the standardized methodology requires that the standard deviation of a reference mutual fund or index that reasonably approximates the fund's standard deviation be used to determine the fund's risk rating. Please note that historical performance may not be indicative of future returns and a fund's historical volatility may not be indicative of future volatility.
- ² Commissions, trailing commissions, management fees and expenses all may be associated with mutual fund investments. Please read the prospectus before investing. The indicated rates of return are the historical annual compounded total returns net of fees and expenses payable by the fund (except for figures of one year or less, which are simple total returns) including changes in security value and reinvestment of all dividends/distributions and do not take into account sales, redemption, distribution or optional charges or income taxes payable by any securityholder that would have reduced returns. Mutual funds are not guaranteed, their values change frequently, and past performance may not be repeated.
- ³ Portfolio allocations will fluctuate over the life of the mutual fund as the portfolio holdings and market value of each security changes. The portfolio manager(s) may change the portfolio allocations in some or all of the sectors.

The contents are not to be used or construed as investment advice or as an endorsement or recommendation of any entity of security discussed.

Certain statements contained in this communication are based in whole or in part on information provided by third parties and CI has taken reasonable steps to ensure their accuracy.

The rates of return are used only to illustrate the effects of the compound growth rate and are not intended to reflect future values or returns on investment in an investment fund.

The "Growth of \$10,000 invested" chart shows the final value of a hypothetical \$10,000 investment in securities in this class/series of the fund as at the end of the investment period indicated and is not intended to reflect future values or returns on investment in such securities.

Management Expense Ratio ("MER") represents the trailing 12-month management expense ratio, which reflects the cost of running the fund, inclusive of applicable taxes including HST, GST and QST (excluding commissions and other portfolio transaction costs) as a percentage of daily average net asset value the period, including the fund's proportionate share of any underlying fund(s) expenses, if applicable. The MER is reported in each fund's Management Report of Fund Performance ("MRFP"). MRFPs can be found within the Documents tab on ci.com.

CI Global Asset Management is a registered business name of CI Investments Inc.

©CI Investments Inc. 2024. All rights reserved.

Published August 2024