SunWise Essential CI Canadian Balanced Segregated Bundle

Guarantee Type Investment/Estate CAD



FUND OVERVIEW

The Fund invests in the CI Canadian Bond fund and CI Canadian Balanced Fund. The Underlying Funds are combined to hold about 70% in shares and 30% in bonds.

FUND DETAILS

CAD Total net assets (\$CAD) As at 2024-07-30	\$30.5 million
NAVPS As at 2024-08-28	\$19.8374
MER (%) As at 2023-12-31	2.93
Management fee (%)	2.02
Asset class	Global Balanced
Currency	CAD
Minimum investment	\$500 initial/\$100 additional

Risk rating¹

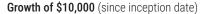
Low	Low to moderate	Moderate	Moderate to high	High
-----	-----------------	----------	------------------	------

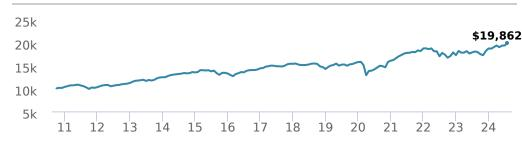
FUND CODES

Investment/ Estate	Investment Class 75/75: ISC 12151 Estate Class 75/100: ISC 12451 Investment Class 75/75: DSC 12251 Estate Class 75/100: DSC 12551				
Income Class 75/ 100	ISC 12751 DSC 12851				
PIM CLASS	Investment Class 75/75: 18346 Estate Class 75/100: 18646 Income Class 75/100: 18946				

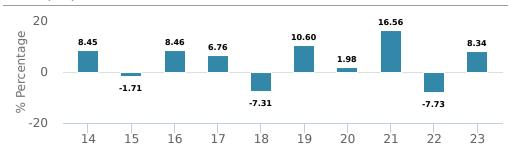
PERFORMANCE²

As at 2024-07-31





Calendar year performance



Average annual compound returns

YTD	1 Mo	3 Мо	6 Mo	1 Y	3 Y	5 Y	10 Y	Inception*
6.35%	2.77%	4.79%	6.60%	10.30%	3.83%	5.51%	4.17%	5.05%

^{*}Since inception date

MANAGEMENT TEAM



Multi-Asset Management

CI GAM | Multi-Asset Management, led by portfolio manager Alfred Lam, oversees Cl's managed solutions. The team's philosophy is centred on delivering predictable outcomes for investors by utilizing a full set of asset classes while adding value and managing risk through multiple factors. CI GAM | Multi Asset Management is a division of CI Global Asset Management, a subsidiary of CI Financial Corp.



Multi Manager

SunWise Essential CI Canadian Balanced Segregated Bundle

Guarantee Type Investment/Estate CAD

TOP HOLDINGS

1. Ci Canadian Balanced Fund (Series I)

2. CI Canadian Bond Fund Class I



(%)

84.56%

14.93%

Asset allocation	(%)	Sector allocation	(%)	Geographic allocation	(%)
Other	84.57	Mutual Fund	84.56	Canada	99.55
Canadian Government Bonds		Fixed Income	14.08	United States	0.42
Canadian Corporate Bonds		Cash and Cash Equivalent	1.30	Other	0.02
Cash and Equivalents	1.30	Technology	0.05	Germany	0.01
Canadian Bonds - Other	0.38	Other	0.01		
Foreign Corporate Bonds	0.38				
Mortgages	0.11				
Foreign Government Bonds	0.02				

Sector

Mutual Fund

Fixed Income

Over 35,000 financial advisors have chosen CI Global Asset Management as a partner. We believe that Canadians have the best opportunity for investments success by using the services of a professional financial advisor. Learn more at ci.com.

- The risk level of a fund has been determined in accordance with a standardized risk classification methodology in National Instrument 81-102, that is based on the fund's historical volatility as measured by the 10-year standard deviation of the fund's returns. Where a fund has offered securities to the public for less than 10 years, the standardized methodology requires that the standard deviation of a reference mutual fund or index that reasonably approximates the fund's standard deviation be used to determine the fund's risk rating. Please note that historical performance may not be indicative of future returns and a fund's historical volatility may not be indicative of future volatility.
- ² Commissions, trailing commissions, management fees and expenses all may be associated with mutual fund investments. Please read the prospectus before investing. The indicated rates of return are the historical annual compounded total returns net of fees and expenses payable by the fund (except for figures of one year or less, which are simple total returns) including changes in security value and reinvestment of all dividends/distributions and do not take into account sales, redemption, distribution or optional charges or income taxes payable by any securityholder that would have reduced returns. Mutual funds are not guaranteed, their values change frequently, and past performance may not be repeated.
- ³ Portfolio allocations will fluctuate over the life of the mutual fund as the portfolio holdings and market value of each security changes. The portfolio manager(s) may change the portfolio allocations in some or all of the sectors.

The contents are not to be used or construed as investment advice or as an endorsement or recommendation of any entity of security discussed.

Certain statements contained in this communication are based in whole or in part on information provided by third parties and CI has taken reasonable steps to ensure their accuracy.

The rates of return are used only to illustrate the effects of the compound growth rate and are not intended to reflect future values or returns on investment in an investment fund.

The "Growth of \$10,000 invested" chart shows the final value of a hypothetical \$10,000 investment in securities in this class/series of the fund as at the end of the investment period indicated and is not intended to reflect future values or returns on investment in such securities.

Management Expense Ratio ("MER") represents the trailing 12-month management expense ratio, which reflects the cost of running the fund, inclusive of applicable taxes including HST, GST and QST (excluding commissions and other portfolio transaction costs) as a percentage of daily average net asset value the period, including the fund's proportionate share of any underlying fund(s) expenses, if applicable. The MER is reported in each fund's Management Report of Fund Performance ("MRFP"). MRFPs can be found within the Documents tab on ci.com.

CI Global Asset Management is a registered business name of CI Investments Inc.

©CI Investments Inc. 2024. All rights reserved.

Published August 2024