# Marret High Yield Bond Fund

lace N



#### AS AT OCTOBER 31, 2019


#### **FUND OVERVIEW**

This fund invests in a diversified portfolio of primarily North American high-yield corporate bonds.

### **FUND DETAILS**

February 2014	Inception date
\$1.0 million	Total net assets (\$CAD) As at 2019-10-31
\$8.6426	NAVPS
0.18	MER (%) As at 2019-03-31
-	Management fee (%)
High Yield Fixed Income	Asset class
CAD	Currency
\$100,000 initial / \$5,000 additional	Minimum investment
Monthly	Distribution frequency
\$0.0460	Last distribution

## Risk rating $^3$



### **FUND CODES**

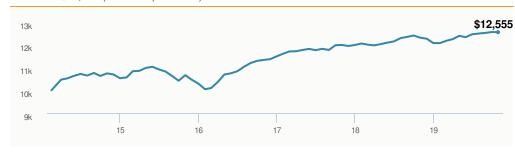
0	18068
А	ISC 2632 DSC 3632 LL 1632
Е	16068
EF	15068
F	4632
I	5632
P	90093

### DISTRIBUTION HISTORY<sup>4</sup>

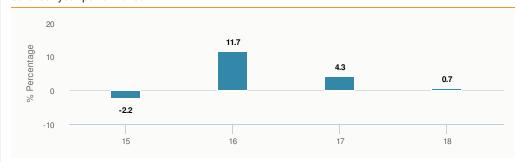
Payable date	Total	Payable date	Total
2019-09-27	0.0460	2019-04-26	0.0460
2019-08-23	0.0460	2019-03-22	0.0460
2019-07-26	0.0460	2019-02-22	0.0460
2019-06-21	0.0460	2019-01-25	0.0460
2019-05-24	0.0460	2018-12-14	0.0460

### PERFORMANCE 1

Growth of \$10,000 (since inception date)



#### Calendar year performance



### Average annual compound returns

YTD	1 Mo	3 Мо	6 Mo	1 Y	3 Y	5 Y	10 Y	Inception*
7.7%	-%	0.5%	1.3%	5.6%	4.7%	3.9%	-%	4.1%

<sup>\*</sup>Since inception date

### PORTFOLIO ALLOCATIONS<sup>2</sup>

Asset allocation	(%)
Cash and Equivalents	48.11%
Foreign Corporate Bonds	26.89%
Canadian Corporate Bonds	16.37%
Foreign Government Bonds	8.64%
Other	-0.01%
Geographic allocation	(%)
United States	62.64%
Canada	37.37%
Other	-0.01%

Sector allocation	(%)
Fixed Income	51.90%
Cash and Cash Equivalent	48.11%
Other	-0.01%

## Marret High Yield Bond Fund

Mass N



#### AS AT OCTOBER 31, 2019

TOP HOLDINGS	Sector	(%)
1. United States Treasury 2.50% 31-Dec-2020	Fixed Income	6.17%
2. Netflix Inc 5.38% 01-Feb-2021	Fixed Income	5.69%
3. Parkland Fuel Corp 5.50% 28-May-2021	Fixed Income	5.63%
4. Yum! Brands Inc 3.88% 01-Aug-2020	Cash and Cash Equivalent	5.55%
5. Canada Government 1.50% 01-Mar-2020	Cash and Cash Equivalent	5.10%
6. Sprint Communications Inc 7.00% 01-Mar-2020	Cash and Cash Equivalent	4.96%
7. Cascades Inc 5.50% 15-Jul-2021	Fixed Income	4.70%
8. Inter Pipeline Ltd 3.45% 20-Jul-2020	Cash and Cash Equivalent	4.68%
9. RioCan REIT 3.62% 01-Jun-2020	Cash and Cash Equivalent	4.68%
10. Choice Properties REIT 2.30% 14-Sep-2020	Fixed Income	4.64%
11. CSC Holdings LLC 10.88% 15-Oct-2020	Fixed Income	4.13%
12. TransDigm Inc 6.00% 29-Nov-2019	Cash and Cash Equivalent	3.10%
13. CCO Holdings LLC 5.25% 29-Nov-2019	Cash and Cash Equivalent	3.10%
14. United States Treasury 2.50% 31-Jan-2021	Fixed Income	2.47%
15. First Quantum Minerals Ltd 7.00% 15-Feb-2021	Fixed Income	1.84%

#### MANAGEMENT TEAM



Marret Asset Management focuses on fixed-income investing and alternative strategies on behalf of institutional, high net worth and retail clients. Marret Asset Management Inc. is a partly owned subsidiary of CI Financial Corp. and an affiliate of CI Investments Inc.



Adrian Prenc

Over 35,000 financial advisors have chosen CI Investments as a partner. We believe that Canadians have the best opportunity for investments success by using the services of a professional financial advisor. Learn more at ci.com.

<sup>1</sup> Commissions, trailing commissions, management fees and expenses all may be associated with mutual fund investments. Please read the prospectus before investing. The indicated rates of return are the historical annual compounded total returns (net of fees and expenses payable by the fund) including changes in security value and reinvestment of all dividends/distributions and do not take into account sales, redemption, distribution or optional charges or income taxes payable by any securityholder that would have reduced returns. Mutual funds are not guaranteed, their values change frequently, and past performance may not be repeated.

<sup>2</sup> Portfolio allocations will fluctuate over the life of the mutual fund as the portfolio holdings and market value of each security changes. The portfolio manager(s) may change the portfolio allocations in some or all of the sectors.

<sup>3</sup> The risk level of a fund has been determined in accordance with a standardized risk classification methodology in National Instrument 81-102, that is based on the fund's historical volatility as measured by the 10-year standard deviation of the fund's returns. Where a fund has offered securities to the public for less than 10 years, the standardized methodology requires that the standard deviation of a reference mutual fund or index that reasonably approximates the fund's standard deviation be used to determine the fund's risk rating. Please note that historical performance may not be indicative of future returns and a fund's historical volatility may not be indicative of future volatility.

<sup>4</sup> Please refer to the fund's simplified prospectus for distribution information.

The contents are not to be used or construed as investment advice or as an endorsement or recommendation of any entity of security discussed.

®CI Investments and the CI Investments design are registered trademarks of CI Investments Inc. © CI Investments Inc. 2019. All rights reserved. 2019. "Trusted Partner in Wealth™ is a trademark of CI Investments Inc.

Published October 2019