

FUND FACTS

CI Mosaic Balanced Income ETF Portfolio Class - Series B7 June 26, 2024

This document contains key information you should know about CI Mosaic Balanced Income ETF Portfolio Class (the "fund"). You can find more details in the fund's simplified prospectus. For a copy ask your representative or contact CI Global Asset Management at 1 800-792-9355 or service@ci.com, or visit our website at www.ci.com.

Before you invest in any fund, consider how the fund would work with your other investments and your tolerance for risk.

Quick Facts

Fund Code(s)	CAD DSC: 51749; LL: 53749;	Fund manager:	CI Global Asset Management
Date series started:	September 16, 2014	Portfolio manager:	CI Global Asset Management
Total value of the fund on April 30, 2024:	\$70.95 million	Distributions:	Monthly, at annual rate of 7%. Excess dividend and capital gain (if any), annually. Distributions are automatically reinvested in additional securities unless cash is requested.
Management expense ratio (MER):	2.47%	Minimum investment:	\$500 initial / \$25 additional

What does the fund invest in?


CI Mosaic Balanced Income ETF Portfolio Class aims to provide a balance between income and long-term capital growth, with a bias towards income, by investing primarily in a diversified portfolio of fixed income and equity exchange-traded funds.

The charts below give you a snapshot of the underlying fund's investments on April 30, 2024. The underlying fund's investments will change.

Top 10 investments (April 30, 2024)

1. CI Enhanced Government Bond ETF (Hedged Common Units)	20.8%
2. CI Global Investment Grade ETF (ETF C\$ Series)	12.5%
3. CI U.S. 1000 Index ETF (Unhedged Common Units)	4.8%
4. CI Enhanced Short Duration Bond Fund (ETF C\$ Series)	4.3%
5. iShares S&P/TSX 60 Index ETF	4.2%
6. CI Emerging Markets Alpha ETF (ETF C\$ Series)	4.0%
7. CI WisdomTree International Quality Dividend Growth Index ETF (Non-Hedged Units)	3.9%
8. CI Munro Alternative Global Growth Fund (ETF C\$ Series)	3.6%
 CI WisdomTree U.S. Quality Dividend Growth Index ETF (Non-Hedged Units) 	3.5%
10. CI WisdomTree Japan Equity Index ETF (Non-Hedged Units)	3.3%
Total percentage of top 10 investments	64.9%
Total number of investments	29

Investment mix (April 30, 2024)



How risky is it?

The value of the fund can go down as well as up. You could lose money.

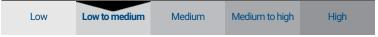
One way to gauge risk is to look at how much a fund's returns change over time. This is called "volatility".

In general, funds with higher volatility will have returns that change more over time. They typically have a greater chance of losing money and may have a greater chance of higher returns. Funds with lower volatility tend to have returns that change less over time. They typically have lower returns and may have a lower chance of losing money.

Risk Rating

CI Global Asset Management has rated the volatility of this fund as low to medium.

This rating is based on how much the fund's returns have changed from year to year. It doesn't tell you how volatile the fund will be in the future. The rating can change over time. A fund with a low risk rating can still lose money.



For more information about the risk rating and specific risks that can affect the fund's returns, see the "What is a Mutual Fund and What are the Risks of Investing in a Mutual Fund?" section of the fund's simplified prospectus.

No guarantees

Like most mutual funds, this fund doesn't have any guarantees. You may not get back the amount of money you invest.

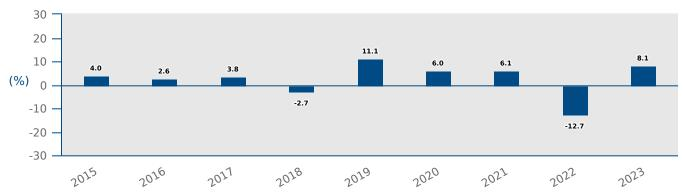
CI Mosaic Balanced Income ETF Portfolio Class - Series B7

How has the fund performed?

This section tells you how Series B7 securities of the fund have performed over the past 9 calendar year(s). Returns are after expenses have been deducted. These expenses reduce the fund's returns. Effective April 1, 2016, Series T7 securities purchased under the DSC, LL or LL2 sales charge options were re-designated as Series B7. The performance data shown below includes the performance for Series T7 prior to April 1, 2016.

Year-by-year returns

This chart shows how Series B7 securities of the fund performed in each of the past 9 calendar year(s). This fund series dropped in value in 2 of the last 9 calendar year(s). The range of returns and change from year to year can help you assess how risky the fund has been in the past. It does not tell you how the fund will perform in the future.



Best and worst 3-month returns

This table shows the best and worst returns for Series B7 securities of the fund in a 3-month period over the past 9 calendar year(s). The best and worst 3-month returns could be higher or lower in the future. Consider how much of a loss you could afford to take in a short period of time.

	Return	3 months ending	If you invested \$1,000 at the beginning of the period	
Best return	9.5%	June 30, 2020	Your investment would rise to \$1,095	
Worst return	-9.0%	June 30, 2022	Your investment would drop to \$910	

Average return

As at April 30, 2024, a person who invested \$1,000 in Series B7 securities of the fund since inception has \$1,279. This works out to an annual compounded rate of return of 2.6%.

Who is this fund for?

This fund may be suitable for you if you:

- · can tolerate low to medium risk
- want to invest in an optimized portfolio of fixed income exchange-traded funds and, to a lesser extent, equity exchange-traded funds, designed for income and growth with lower than average volatility
- are investing for the medium term

A word about tax

In general, you'll have to pay income tax on any money you make on a fund. How much you pay depends on the tax laws where you live and whether or not you hold the fund in a registered plan such as a Registered Retirement Savings Plan, or a Tax-Free Savings Account. Keep in mind that if you hold your fund in a non-registered account, fund distributions are included in your taxable income, whether you get them in cash or have them reinvested.

You will not have to pay income tax on any return of capital distributions made by the fund, although they will affect your capital gains or losses on disposition.

CI Mosaic Balanced Income ETF Portfolio Class - Series B7

How much does it cost?

The following tables show the fees and expenses you could pay to buy, own and sell Series B7 securities of the fund. The fees and expenses - including any commissions - can vary among series of a fund and among funds. Higher commissions can influence representatives to recommend one investment over another. Ask about other funds and investments that may be suitable for you at a lower cost.

1. Sales charges

You can no longer buy Series B7 securities of the fund. However, you can switch to Series B7 securities of the fund under the deferred sales charge option or low load sales charge option if you already hold securities purchased under such options of a fund managed by us. The deferred sales charge schedule will be based on the date you bought the first fund, and the rates and duration of such schedule shall continue to apply.

CI Mosaic Balanced Income ETF Portfolio Class - Series B7

2. Fund expenses

You don't pay these expenses directly. They affect you because they reduce the fund series' returns.

As of March 31, 2024, the expenses of Series B7 of the fund were 2.71% of its value. This equals \$27.10 for every \$1,000 invested.

	Annual rate (as a % of the fund's value)
Management expense ratio (MER)	
This is the total of the series' management fee (including the trailing commission), administration fee	
and Certain Fund Costs.	2.47%
Trading expense ratio (TER)	
These are the fund's trading costs.	0.24%
Fund expenses	2.71%

After the applicable redemption fee schedule in respect of the deferred sales charge option or low load sales charge option is complete, your Series B7 securities will be automatically switched, on a quarterly basis following the date the applicable redemption fee schedule is complete, to Series T7, which will (a) have the same or lower combined management and administration fee, (b) qualify for management fee reductions based on the level of assets invested, and (c) not be subject to a deferred / low load redemption fee.

More about the trailing commission

The trailing commission is an ongoing commission. It is paid for as long as you own Series B7 securities of the fund. It is for the services and/or advice that your representative and their firm provide to you. CI Global Asset Management pays the trailing commission to your representative's firm. It is paid from the fund's management fee and is based on the value of your investment. Upon the automatic switch of Series B7 securities to Series T7 securities, your representative may receive a trailing commission of up to 1.00% of the value of your investment each year.

Sales charge option	Amount of trailing commission	
	in per cent (%)	in dollars (\$)
Deferred sales charge (DSC)	0% to 0.50% of the value of your investment each year.	\$0 to \$5.00 each year on every \$1,000 invested.
Low load sales charge (LL)	0% to 0.50% of the value of your investment each year.	\$0 to \$5.00 each year on every \$1,000 invested.

3. Other fees

You may have to pay other fees when you buy, hold, sell or switch securities of the fund.

Fee	What you pay
Short-term trading fee	A fee of up to 2.00% of the value of securities you redeem or switch, if we determine that you have engaged in inappropriate short-term trading. This fee goes to the fund.
Switch fee	Your representative's firm may charge you up to 2.00% of the value of securities you switch to another mutual fund managed by us.
Program minimum fee	If you participate in one of our managed programs, we may charge you an annual fee of up to 0.15% of the net asset value of the applicable series of securities of the fund within the program, payable to us quarterly by the redemption of securities (without charges), if your investment is less than the program minimum.
Reclassification fee	If you are switching Series A, Series AH, Series T, Series B or Series BT securities to a different series of securities of the same fund, you may have to pay to us a reclassification fee if you bought your securities under a DSC option, IDSC option, or LL option, as applicable. The reclassification fee is equal to the redemption fee you would pay if you redeemed your securities.
NSF cheque fee	We will charge you \$25 if a payment for a purchase of securities is returned by your bank for any reason.

What if I change my mind?

Under the securities law in some provinces and territories, you have the right to:

- withdraw from an agreement to buy mutual fund securities within two business days after you receive a simplified prospectus or Fund Facts document, or
- cancel your purchase within 48 hours after you receive confirmation of the purchase.

In some provinces and territories, you will also have the right to cancel a purchase, or in some jurisdictions, claim damages, if the simplified prospectus, Fund Facts document or financial statements contain a misrepresentation. You must act within the time limit set by the securities law in your province or territory.

For more information, see the securities law of your province or territory or ask a lawyer.

For more information

Contact CI Global Asset Management or your representative for a copy of the fund's simplified prospectus and other disclosure documents. These documents and the Fund Facts make up the fund's legal documents.

CI Global Asset Management

15 York Street, Second Floor Toronto, Ontario, Canada M5J 0A3 Toll Free 1-800-792-9355 Email: service@ci.com www.ci.com

To learn more about investing in mutual funds, see the brochure **Understanding mutual funds**, which is available on the website of the Canadian Securities Administrators at www.securities-administrators.ca. CI Global Asset Management is a registered business name of CI Investments Inc.